

- COTTON
- COCUDAKL
- KAPAS
- COTWASOIL

Kedia Stock & Commodities Research Pvt. Ltd.





Cotton Complex


Commodity	Expiry	Open	High	Low	Close	% Change
COTTONCANDY	31-Jul-25	55450.00	55690.00	54560.00	55440.00	0.97
COCUDAKI	00 4 05	2 100 00	2.105.00	2.150.00	2.170.00	1.00
COCUDAKL	20-Aug-25	3,192.00	3,195.00	3,152.00	3,160.00	-1.22
COCUDAKL	19-Sep-25	3,382.00	3,382.00	3,352.00	3,369.00	-0.50
			<u> </u>			
KAPAS	30-Apr-26	1,610.00	1,614.00	1,610.00	1,612.00	-0.37

International Rates

Commodity	Price	Open	High	Low	% Chg
US COTTON	68.57	68.59	68.68	68.56	-0.03
ZCE COTTON	13805.00	13880.00	13895.00	13765.00	-0.68
ZCE COTTON YARN	20020.00	20140.00	20150.00	19980.00	-0.52

Cottoncandy edged higher by 0.97% to settle at 55,440 yesterday, recovering from earlier losses on the back of short covering. This rebound came despite a fundamentally bearish backdrop, with India's closing stocks for the 2024–25 season estimated at 55.59 lakh bales—an 84% surge over last year's 30.19 lakh bales, according to the Cotton Association of India (CAI). The CAI's updated estimates peg the season's total cotton pressing at 311.40 lakh bales, up from an earlier 301.14 lakh bales, driven by higher crop size in key states. Domestic cotton supply till end-June stood at 356.76 lakh bales, with consumption at 233.5 lakh bales and exports at a subdued 15.25 lakh bales. Notably, exports this season are projected to decline by nearly 40% from the previous year to just 17 lakh bales, reflecting weaker global demand for Indian cotton amid ample supplies. On the global front, the July U.S. cotton balance sheet showed higher production and ending stocks for 2025/26, with the crop forecast raised to 14.60 million bales. Likewise, world production is up by 1.43 million bales, mainly due to larger crops in China and the U.S., while global consumption also edged higher. Technically, Cottoncandy are in a short covering phase, with open interest steady at 65 while prices climbed by 530. Support lies at 54,770, and a break below could see a test of 54,100. On the upside, resistance is expected at 55,900, with a further move possibly testing 56,360.







Spot Rates

Commodity	Location	Price	% Chg
29 mm Cotton	राजकोट	27,411.80	-0.22
29 mm Cotton	कादी	26,652.15	0

Open Interest Snapshot

Commodity	Expiry	% Change	% Oi Change	Oi Status
COTTONCANDY	31-Jul-25	0.97	0.00	Short Covering

Technical Chart



SELL COTTONCANDY JUL @ 55600 SL 55900 TGT 55200-55000. MCX

Trading Levels

Commodity	Expiry	Close	R2	R1	PP	\$1	\$2
COTTONCANDY	31-Jul-25	55440.00	56360.00	55900.00	55230.00	54770.00	54100.00

16 Jul 2025

Spot Rates

Commodity	Location	Price	% Chg
Cotton Seed Oilcake	आकोला	3,219.90	0.27
Cotton Seed Oilcake	कादी	3,161.50	-0.45

Open Interest Snapshot

Commodity	Expiry	% Change	% Oi Change	Oi Status
COCUDAKL	20-Aug-25	-1.22	14.92	Fresh Selling
COCUDAKL	19-Sep-25	-0.50	8.27	Fresh Selling


Technical Chart




SELL COCUDAKL AUG @ 3180 SL 3220 TGT 3140-3100. NCDEX


Trading Levels

Commodity	Expiry	Close	R2	R1	PP	\$1	\$2
COCUDAKL	20-Aug-25	3,160.00	3212.00	3169.00	3169.00	3143.00	3126.00
COCUDAKL	19-Sep-25	3,369.00	3398.00	3368.00	3368.00	3354.00	3338.00











Spot Rates

Commodity	Location	Price	% Chg
Kapas	राजकोट	1,589.15	-0.75
Kapas	कादी	1,551.75	0

Open Interest Snapshot

Commodity	Commodity Expiry		% Oi Change	Oi Status	
KAPAS	30-Apr-26	-0.37	0.99	Fresh Selling	

Technical Chart





SELL KAPAS APR @ 1620 SL 1630 TGT 1610-1600. NCDEX


Trading Levels

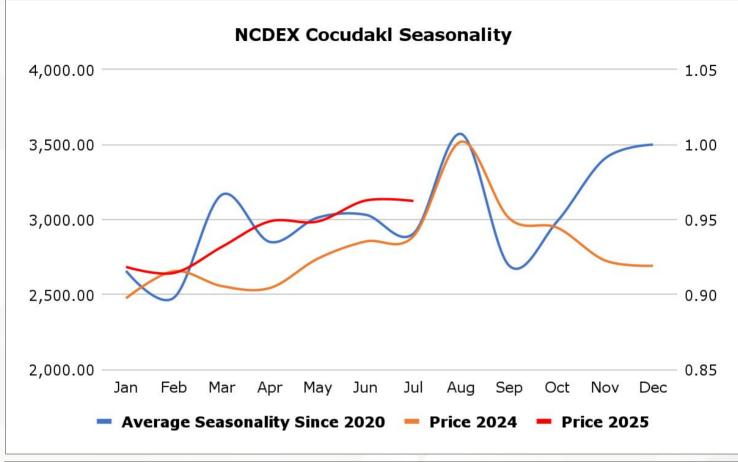
Commodity	Expiry	Close	R2	R1	PP	\$1	\$2
KAPAS	30-Apr-26	1,612.00	1616.00	1614.00	1612.00	1610.00	1608.00

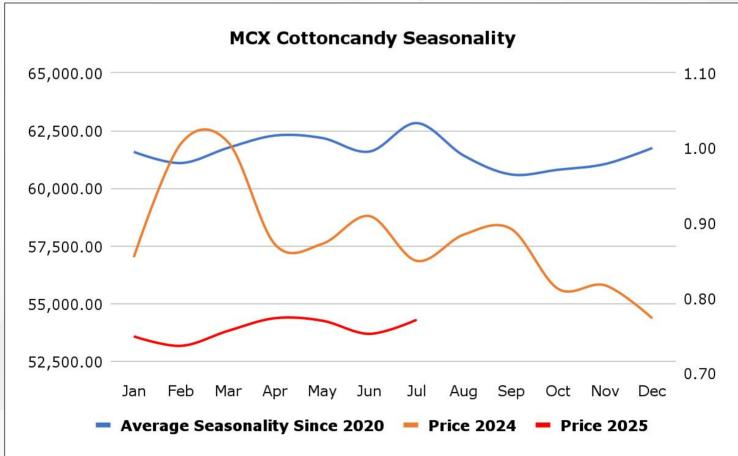












Disclaimer: https://tinyurl.com/KediaDisclaimer

Page No. 6











This Report is prepared and distributed by Kedia Stocks & Commodities Research Pvt Ltd. Our SEBI REGISTRATION NUMBER - INH000006156. for information purposes only. The recommendations, if any, made herein are expressions of views and/or opinions and should not be deemed or construed to be neither advice for the purpose of purchase or sale through KSCRPL nor any solicitation or offering of any investment /trading opportunity. These information/opinions/ views are not meant to serve as a professional investment guide for the readers. No action is solicited based upon the information provided herein. Recipients of this Report should rely on information/data arising out of their own investigations. Readers are advised to seek independent professional advice and arrive at an informed trading/investment decision before executing any trades or making any investments. This Report has been prepared on the basis of publicly available information, internally developed data and other sources believed by KSCRPL to be reliable. KSCRPL or its directors, employees, affiliates or representatives do not assume any responsibility for or warrant the accuracy, completeness, adequacy and reliability of such information/opinions/ views. While due care has been taken to ensure that the disclosures and opinions given are fair and reasonable, none of the directors, employees, affiliates or representatives of KSCRPL shall be liable for any direct, indirect, special, incidental, consequential, punitive or exemplary damages, including lost profits arising in any way whatsoever from the information/opinions/views contained in this Report. The possession, circulation and/or distribution of this Report may be restricted or regulated in certain jurisdictions by appropriate laws. No action has been or will be taken by KSCRPL in any jurisdiction (other than India), where any action for such purpose (s) is required. Accordingly, this Report shall not be possessed, circulated and/ or distributed in any such country or jurisdiction unless such action is in compliance with all applicable laws and regulations of such country or jurisdiction. KSCRPL requires such a recipient to inform himself about and to observe any restrictions at his own expense, without any liability to KSCRPL. Any dispute arising out of this Report shall be subject to the exclusive jurisdiction of the Courts in India.



KEDIA STOCKS & COMMODITIES RESEARCH PVT LTD

Mumbai, India

SEBI REGISTRATION NUMBER - INHO00006156

For more details, please contact: +91 93234 06035 / 96195 51022

Email: info@kediaadvisory.com

Regd.Off.: 1, 2, 3 & 4, 1st Floor, Tulip Bldg, Flower Valley Complex, Khadakpada Circle, Kalyan-(W), Mumbai-421301